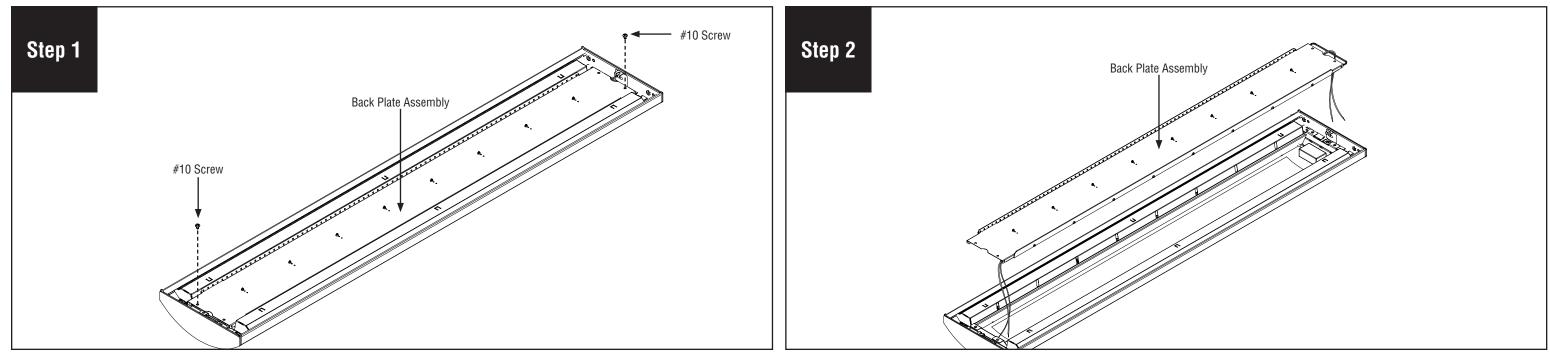
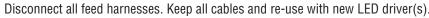
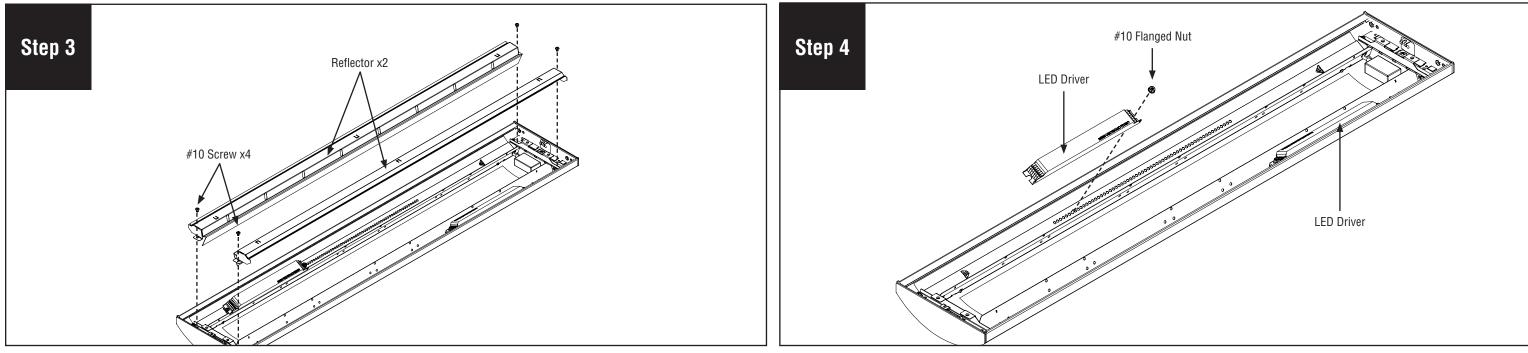
## FINELITE® Better Lighting

## Series 12 3E LED Driver Replacement Installation Instructions



Remove #10 screws (2) from both ends of back plate assembly, then remove back plate assembly.







Remove #10 flanged nut that secures the LED driver(s) and replace with new driver(s). Reverse steps to reassemble luminaire.

A brand of Degrand Finelite, Inc. • 30500 Whipple Road • Union City, CA 94587-1530 • 510 / 441-1100 • Fax: 510 / 441-1510 • www.finelite.com

**Note**: All power connections to be installed to local/national codes by a Certified Electrician.