
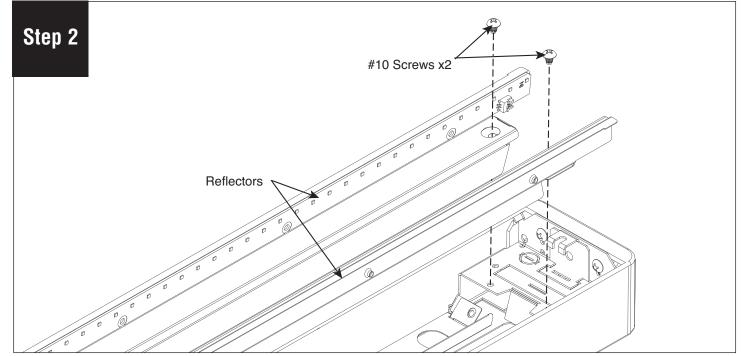
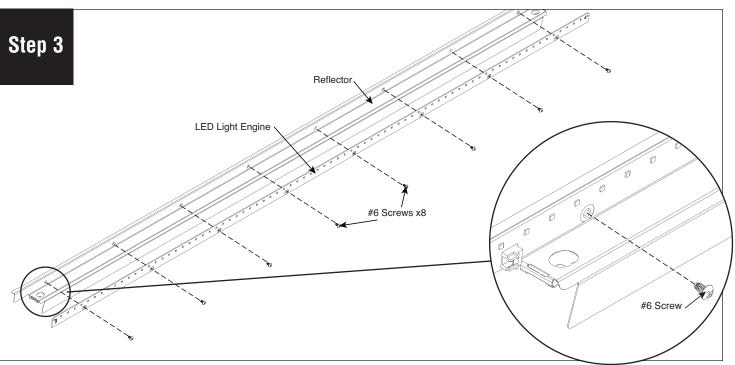
Series 18 LED Light Engine Replacement Installation Instructions



Disconnect feed harness and jumper harness from LED light engine.



Remove (4) #10 screws that hold the reflectors into the fixture, take reflectors with the LED light engines out of the fixture.



Remove (8) #6 screws that hold the LED light engine to the reflector and remove light engines on both sides. Reverse steps to install the new LED light engine.

© 2018 FINELITE, INC. ALL RIGHTS RESERVED. Form 98314. EFFECTIVE DATE: 11/28/18